

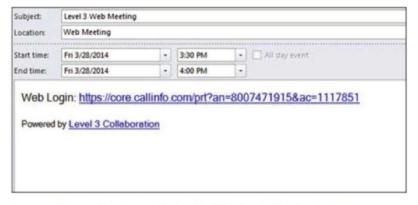
How To Introduce A Sonera Email Account Into Outlook For Mac

1/6



LEVEL 3 WEB CONFERENCE INVITATION

Below is an example of a Level 3 Web Conference invitation:



Level 3 XpressMeet Outlook Add-In Toolbar & Meeting Ribbon

There are two places where the Level 3 XpressMeet Add-In for Outlook appears in Microsoft Outlook. It will appear as a toolbar and as part of the Meeting Ribbon selections when you open a Meeting Request or an appointment in your calendar.

Level 3 XpressMeet Outlook Add-In Toolbar

The Level 3 XpressMeet Outlook Add-In Toolbar will appear in your Mail and Calendar screen.

- Start Meeting Connect to your conference instantly as a host or participant.
- Schedule Meeting Schedule a meeting that already has your conferencing information populated in the meeting request.
- Settings Configure your conference setting for Outlook. Make changes to your account, subscription or create new ones at any time.
- My Portal Open your conferencing portal in a separate window to view and manage information specific to your conferencing subscription.
- Help Get help for the Level 3 XpressMeet Add-In for Outlook.

Level 3 XpressMeet Outlook Add-In Meeting Ribbon

The Level 3 XpressMeet Outlook Add-In Meeting Ribbon will appear in a new meeting request or appointment.

- Start Meeting Connect to your conference instantly as a host or participant.
- Dial-In Numbers Customize the list of dial-in phone numbers to display in a specific meeting request.
- Audio Add or remove audio conferencing information for a specific meeting request.
- Web Add or remove web conferencing information for a specific meeting request.



Settings

My Portal

31

Start Schedule Meeting Meeting • 1 Help

Level 3 XpressMeet Outlook Add-In


RETURN TO TOC

DATA NETWORKS | SECURITY | CONTENT DISTRIBUTION | DATA CENTERS | APPLICATION PERFORMANCE | VOICE | UCC

How To Introduce A Sonera Email Account Into Outlook For Mac

2/6

11



You are free to choose which folders you want to convert by simply checking the boxes corresponding to the folders.. Email Account CreateSelect all if you want full conversion • Click "convert" button given at the bottom.

It converts 10 items from each folder from Mac Mail to Outlook 2016 for Mac Install and launch the tool.. Move (drag and drop) the emails from the IMAP account within Mac Mail into the newly created exchange emails account created also in the Mac Mail program.. "Mail Extractor Pro" is an email migration tool which converts the Mbox files to Pst files.

Download Nordypn For Mac


If you are looking to do that, you might be slightly anxious as to how you can do it effortlessly, and still maintain the data integrity.. Select the files and click "Open" • Next, you can see all the folders inside your selected Mbox files (or Apple Mail "Mail" folder). CA Buying Payday Loan Debt

4/6



LEVEL 3 WEB CONFERENCE INVITATION

Below is an example of a Level 3 Web Conference invitation:



Level 3 XpressMeet Outlook Add-In Toolbar & Meeting Ribbon

There are two places where the Level 3 XpressMeet Add-In for Outlook appears in Microsoft Outlook. It will appear as a toolbar and as part of the Meeting Ribbon selections when you open a Meeting Request or an appointment in your calendar.

Level 3 XpressMeet Outlook Add-In Toolbar

The Level 3 XpressMeet Outlook Add-In Toolbar will appear in your Mail and Calendar screen.

- Start Meeting Connect to your conference instantly as a host or participant.
- Schedule Meeting Schedule a meeting that already has your conferencing information populated in the meeting request.
- Settings Configure your conference setting for Outlook. Make changes to your account, subscription or create new ones at any time.
- My Portal Open your conferencing portal in a separate window to view and manage information specific to your conferencing subscription.
- Help Get help for the Level 3 XpressMeet Add-In for Outlook.

Level 3 XpressMeet Outlook Add-In Meeting Ribbon

The Level 3 XpressMeet Outlook Add-In Meeting Ribbon will appear in a new meeting request or appointment.

- Start Meeting Connect to your conference instantly as a host or participant.
- Dial-In Numbers Customize the list of dial-in phone numbers to display in a specific meeting request.
- Audio Add or remove audio conferencing information for a specific meeting request.
- Web Add or remove web conferencing information for a specific meeting request.



RETURN TO TOC

DATA NETWORKS | SECURITY | CONTENT DISTRIBUTION | DATA CENTERS | APPLICATION PERFORMANCE | VOICE | UCC

Oracle VirtualBox Descargar Para Mac

Settings

My Portal

31

Start Schedule Meeting Meeting • 1 Help

Level 3 XpressMeet Outlook Add-In

Synology Serial Number Generator

• Click "Load" It gives you two options to load your data – • Auto Load – through Apple Mail direct "Mail" folder, Or, • Manually loading Apple Mail Mailbox Export or 'Mail' for copied.. Email Account Login GmailEmail Account CreateEmailHow to Convert Mac Mail to Outlook 2016 for Mac / Windows Moving the data from Mac Mail to recently released Outlook 2016 can be a little overwhelming.. Enter the email address that you're connecting to and it's associated password If you don't know your email password, this article can help you reset it.. Because generally, when you use ordinary tools or manual methods, the chances of data corruption and incomplete migration is high. Where To Buy E Cigarettes With Nicotine In Canada

Native Instruments B4ii Keygen Torrent

Choose whichever fits you well If you choose to load your emails manually through Mbox files, you need to have Mbox files saved, and then navigate to that location.. Email Account Login GmailIt is a program designed to offer most effortless migration solution for Apple Mail to Mac Outlook 2016.. The tool will go ahead and start its data conversion processing Depending on the size of database and the number of Mbox files selected, it will take some time to convert everything.. But with new release of Outlook 2016, you can use "Mail Extractor Pro" to transfer the data from Apple Mail (or Mac Mail) to even Outlook for Mac (2016 version).. Here in this tutorial, you will learn how you can convert all your emails, contact, and calendar data to Outlook 2016 using a professional third party tool called "Mail Extractor Pro".. - Once this is done then create the same exchange account in Outlook 2011 and the emails should automatically download and populate the folders in outlook in the Mac computer. ae05505a44 Pc Games Full Version Red Alert

ae05505a44

download free Is Tixati Safe

6/6